Youth Sexuality Study 2021



The Family Planning Association of Hong Kong

* These graphs were for the purpose of media briefing only. Data in The Report of Youth Sexuality Study 2021 prevails

1



Youth Sexuality Study 2021 Working Group

Prof. Paul YIP (Chairman)

Dr. Derek CHEUNG

Dr. Edmond CHOI

Dr. Patrick IP

Mr. KUNG Man Chun

Dr. Antoinette LEE

Prof. NG Man Lun

Dr. WONG Kit Mui, Day

Mr. YIP Kam Yuen, William

Dr. Gilbert CHUA

Dr. Daniel FONG

Mr. JAO Ming, Raymond

Prof. LAM Tai Hing

Mr. MOK Hon Fai, James

Dr. SIU Yat Ming

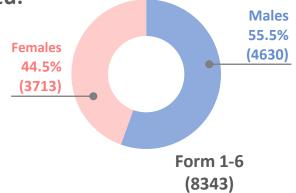
Dr. William WONG

Mr. Eric YUON



Overview

- A territory-wide serial survey conducted every 5 years since 1981. The 2021 survey is the ninth in the series
- To provide valuable reference information on the patterns and trends among youths in Hong Kong in respect of their sexual knowledge, attitude and behavior, the survey covers Sexual Knowledge, Sexuality Education, Sexual Attitudes, Love and Dating Experience, Sexual Intercourse Experience, Marriage and Childbearing, Pregnancy, Contraceptive Practice, and Induced Abortion
- The survey was conducted between May and July 2021. The number of secondary school students surveyed:





Methodology

- Target group: Form 1 to Form 6 secondary school students
- Schools were selected by random cluster sampling from different districts of the four regions: Hong Kong Island, Kowloon, New Territories East and West
 - School was used as the sampling unit
- Questionnaires were completed in the schools with teachers' or
 FPAHK staff's attendance



Sexual Knowledge





Mean Score in Sexual Knowledge



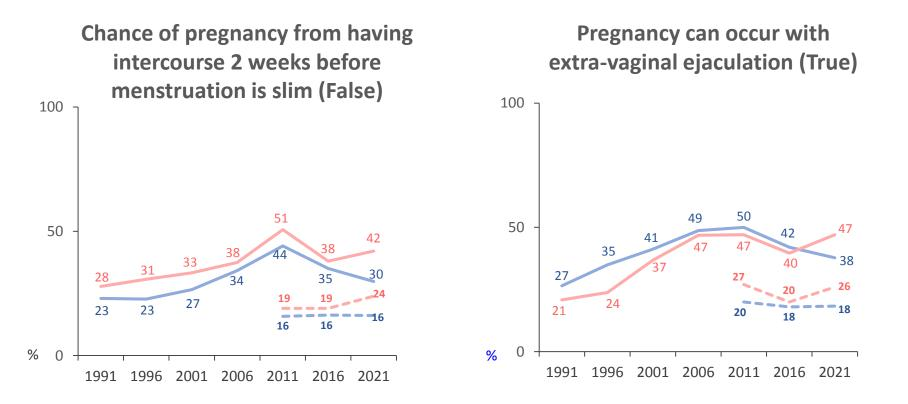
Base: All Form 1-6 Students Form 1-2: Girls (1547) ----- , Boys (1881) -----Form 3-6: Girls (2166) , Boys (2749) -----

6



7

Contraceptive Knowledge (Percentage of Correct Answers)



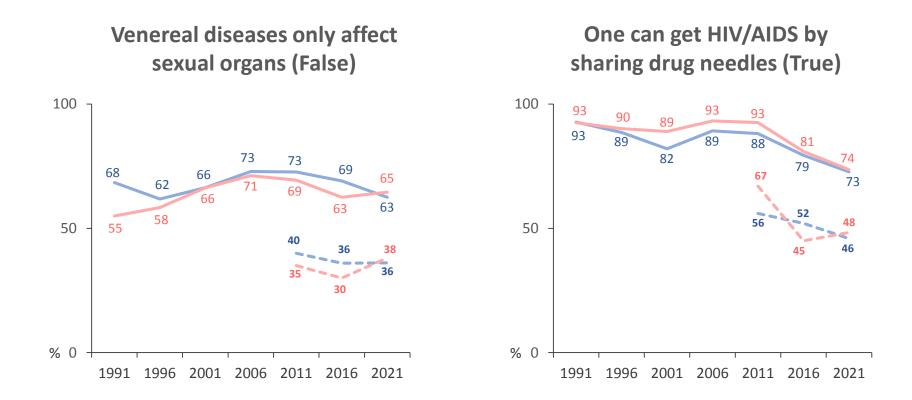
 Base: All Form 1-6 Students

 Form 1-2: Girls (1547)

 Form 3-6: Girls (2166)
 , Boys (2749)



Contraceptive Knowledge (Percentage of Correct Answers)



 Base: All Form 1-6 Students

 Form 1-2: Girls (1547)

 Form 3-6: Girls (2166)
 , Boys (2749)



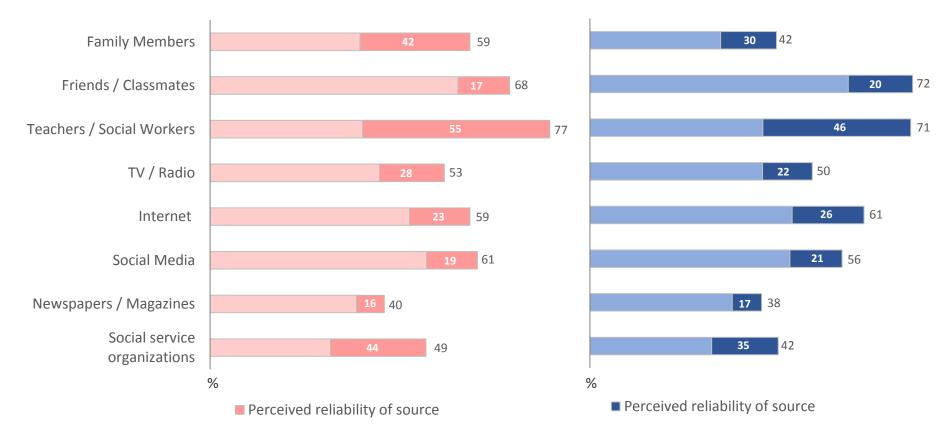
Sexuality Education





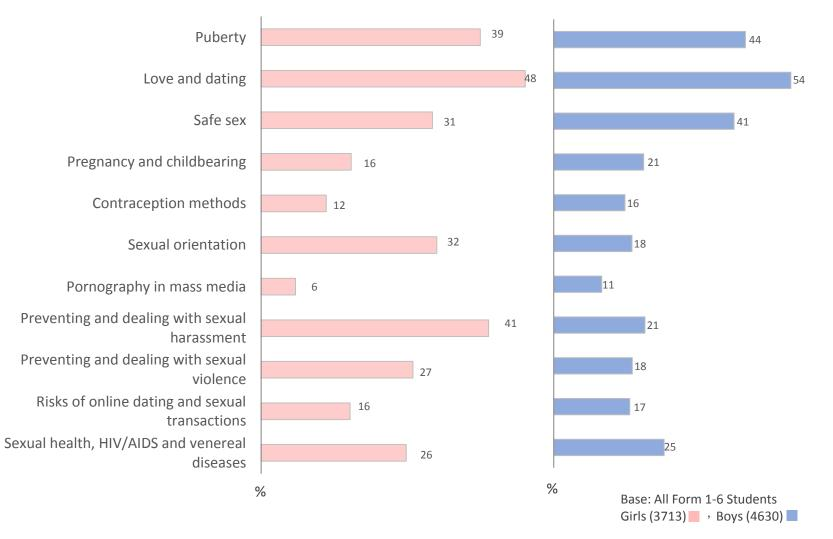
Sources of Sexual Knowledge

Channels of obtaining sexual knowledge





Most Preferred Sexuality Education Topics



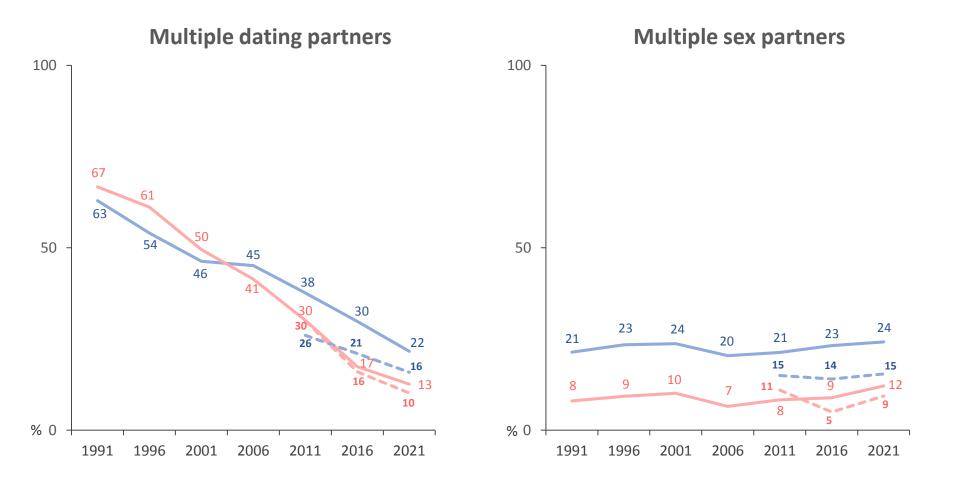
11



Sexual Attitudes

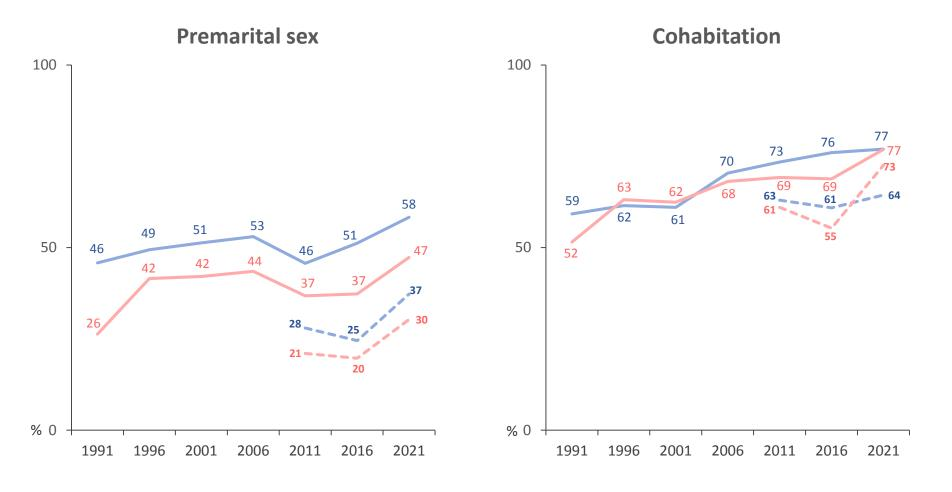






Base: All Form 1-6 Students Form 1-2: Girls (1547) ----- , Boys (1881) -----Form 3-6: Girls (2166) , Boys (2749) -----



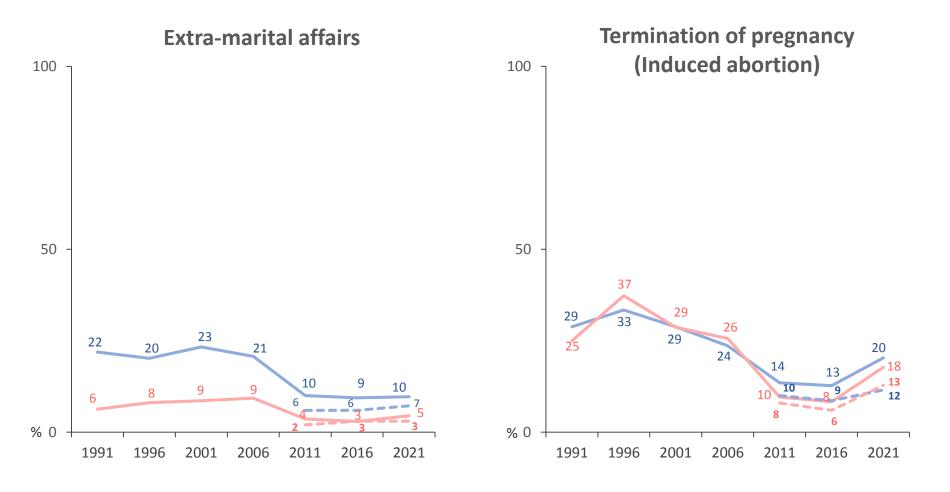


Base: All Form 1-6 Students Form 1-2: Girls (1547) ______, Boys (1881) _____ Form 3-6: Girls (2166) ______, Boys (2749) _____



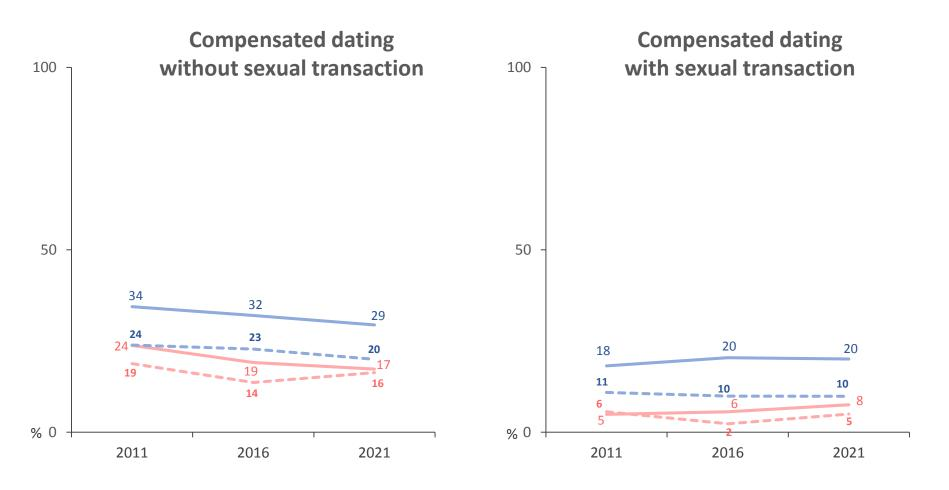
15

Acceptance of Others' Sexual Behaviours



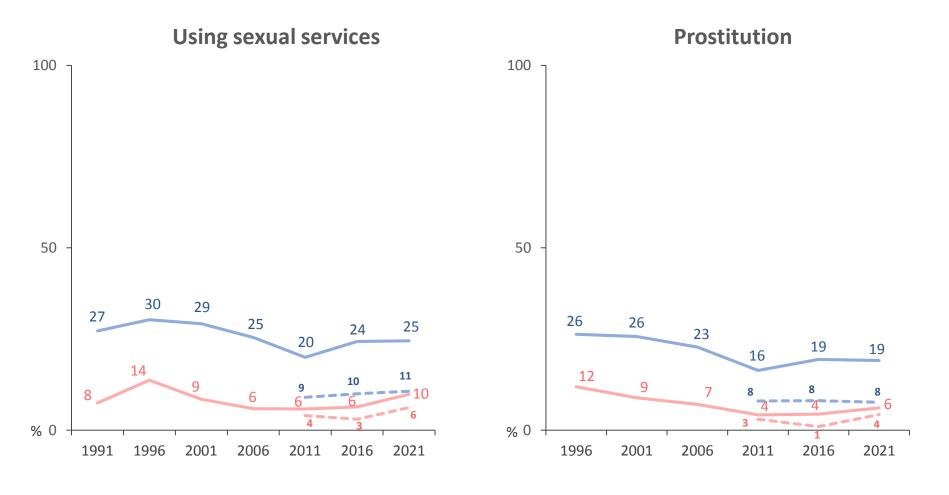
Base: All Form 1-6 Students Form 1-2: Girls (1547) ----- , Boys (1881) -----Form 3-6: Girls (2166) , Boys (2749) -----





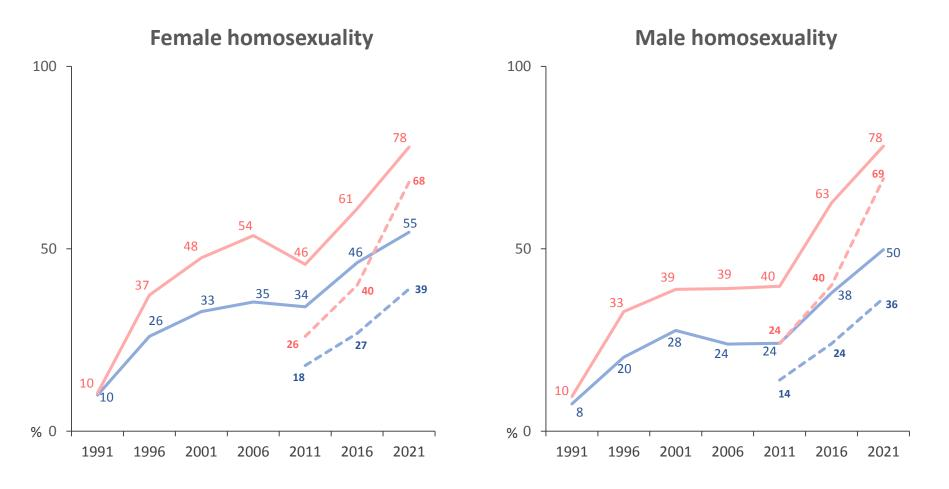
Base: All Form 1-6 Students Form 1-2: Girls (1547) _____ , Boys (1881) _____ Form 3-6: Girls (2166) _____ , Boys (2749) _____





Base: All Form 1-6 Students Form 1-2: Girls (1547) ----- , Boys (1881) -----Form 3-6: Girls (2166) , Boys (2749) -----





Base: All Form 1-6 Students Form 1-2: Girls (1547) _____ , Boys (1881) ____ Form 3-6: Girls (2166) _____ , Boys (2749) ____



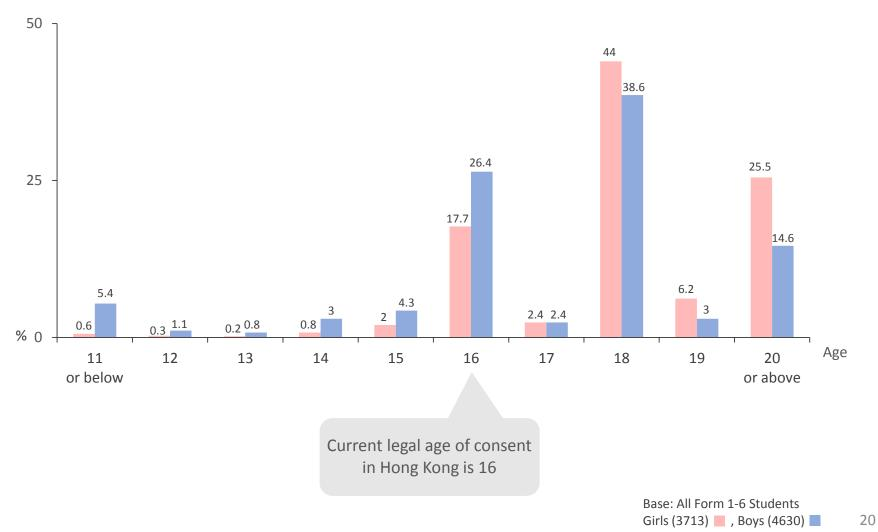


Base: All Form 1-6 Students Form 1-2: Girls (1547) _____, Boys (1881) ____ Form 3-6: Girls (2166) _____, Boys (2749) _____



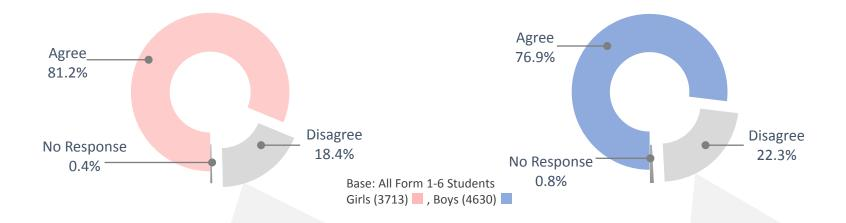
Legal Age of Consent to Sexual Intercourse

What did the respondents think the legal age of consent was?

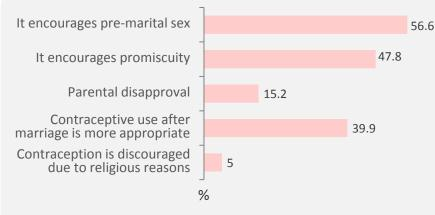




Provision of Contraceptive Services to Unmarried Youths

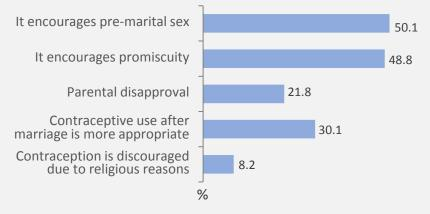


Reasons for disagreeing



Base: Form 1-6 Girls who disagreed with providing contraceptive services to unmarried youths (682)

Reasons for disagreeing



Base: Form 1-6 Boys who disagreed with providing contraceptive services to unmarried youths (1031)



Gender Expression

Most people are born either male or female, but they often feel or behave differently from what society believes is male or female.

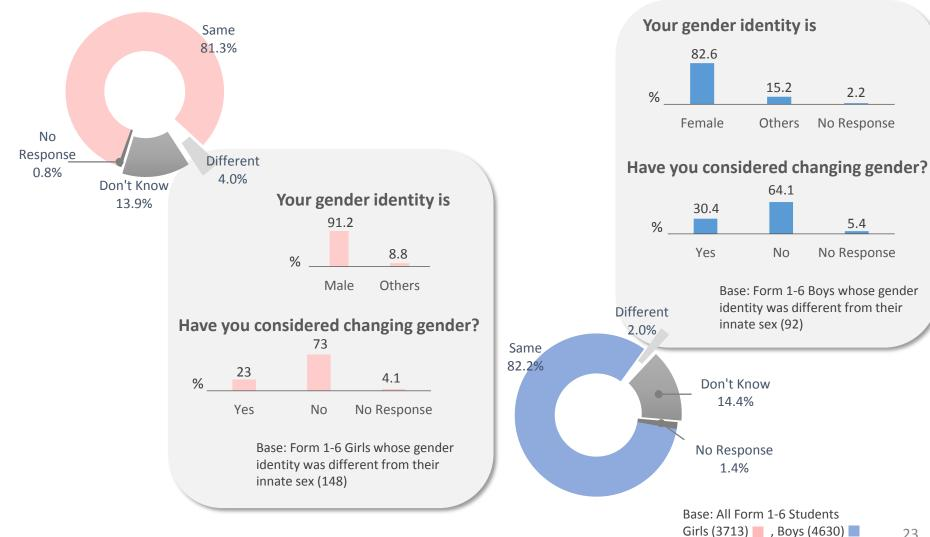
On the scale bar below, please indicate to what extent you consider yourself to be male or female.





Gender Identity

Is your gender identity the same as your innate sex?





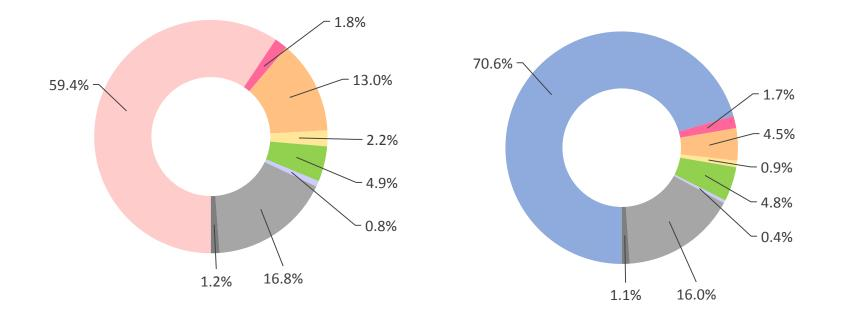
Love and Dating Experience

= 5 === 5



Sexual Orientation

What is your current sexual orientation?



■ Heterosexual (Boys) ■ Heterosexual (Girls) ■ Homosexual ■ Bisexual ■ Pansexual ■ Asexual ■ Others ■ Don't Know ■ No Response

Base: All Form 1-6 Students Girls (3713), Boys (4630)



Dating Experience

Prevalence of dating experience



 Base: All Form 1-6 Students

 Form 1-2: Girls (1547)
 , Boys (1881)

 Form 3-6: Girls (2166)
 , Boys (2749)

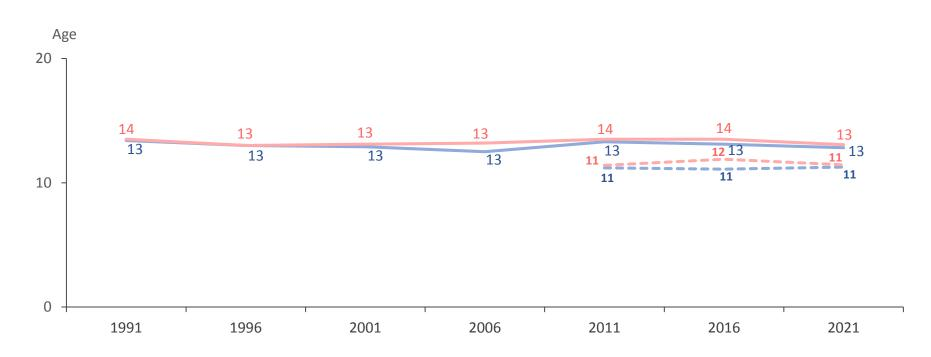
26



27

Dating Experience

Mean age of first dating



 Base: Form 1-6 Students with dating experience

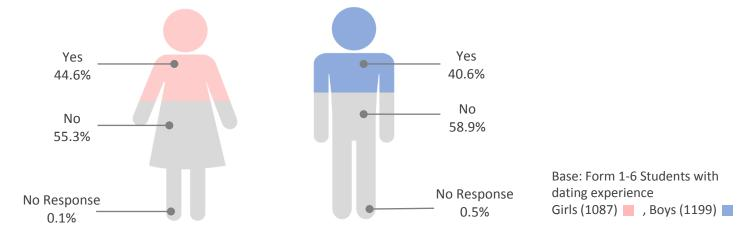
 Form 1-2: Girls (289)
 , Boys (287)

 Form 3-6: Girls (798)
 , Boys (912)

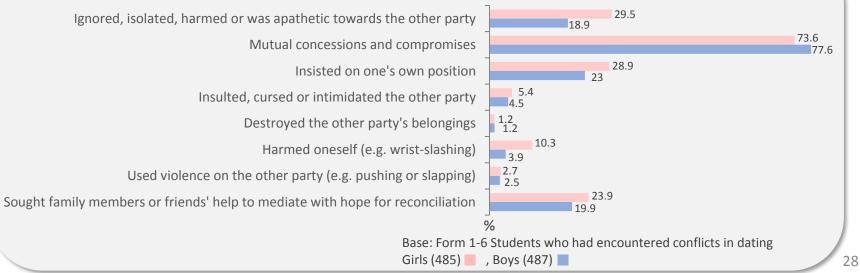


Dating Experience

Encountered conflicts in dating

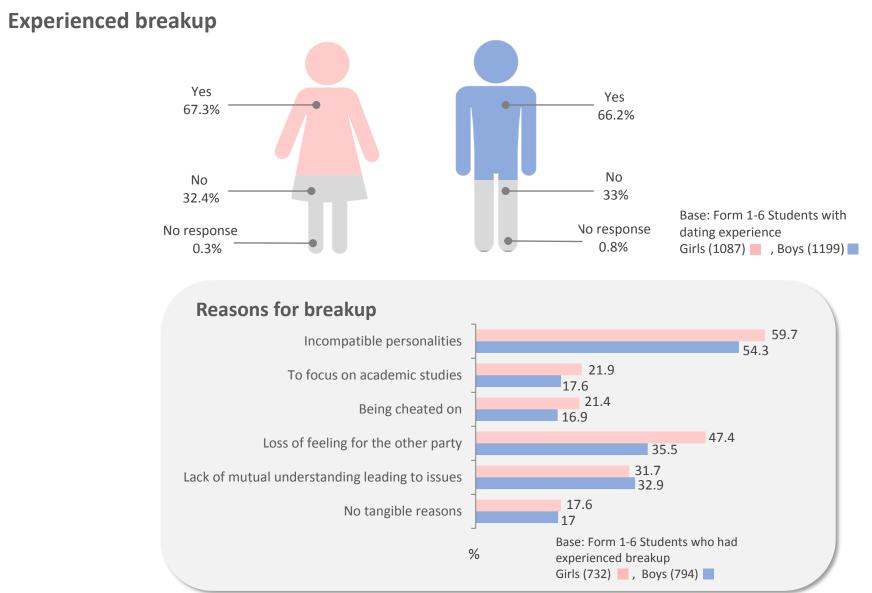


Ways of dealing with conflicts in dating



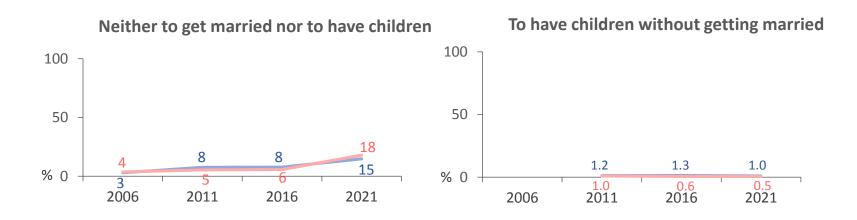


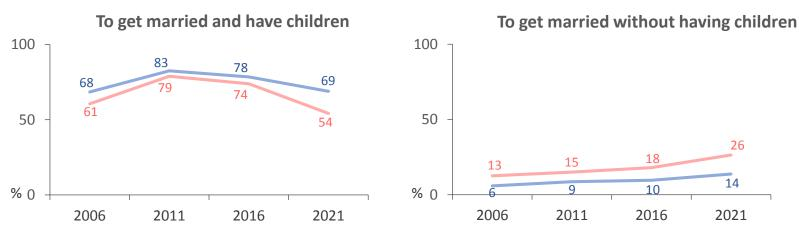
Dating Experience





Future Marriage and Childbearing Plans





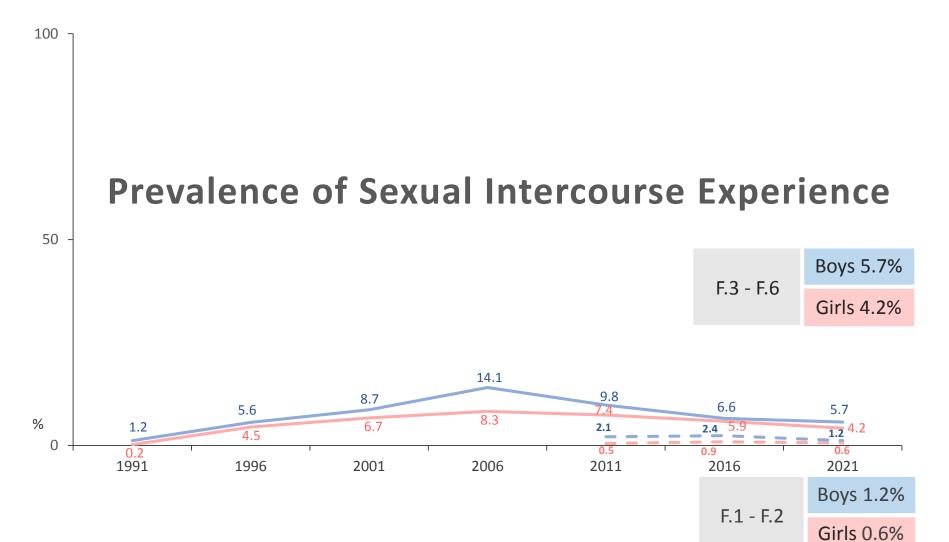
Base: All Form 1-6 students Girls (3713) ______, Boys (4630) _____



Sexuality-related Experiences







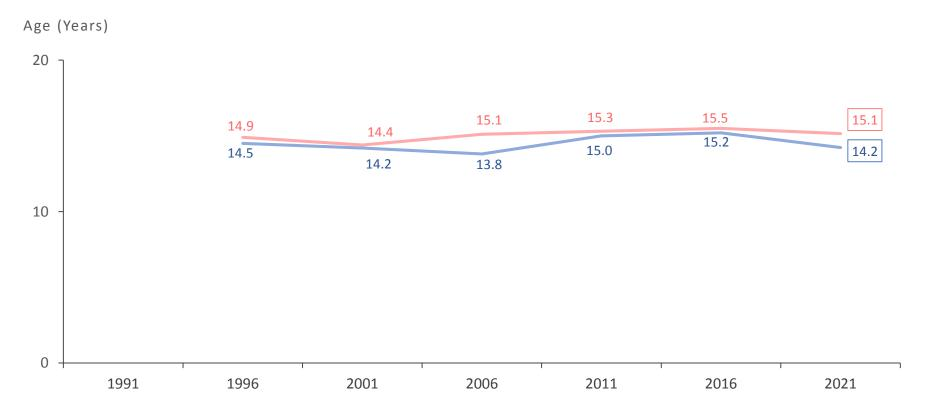
 Base: All Form 1-6 Students

 Form 1-2: Girls (1547)

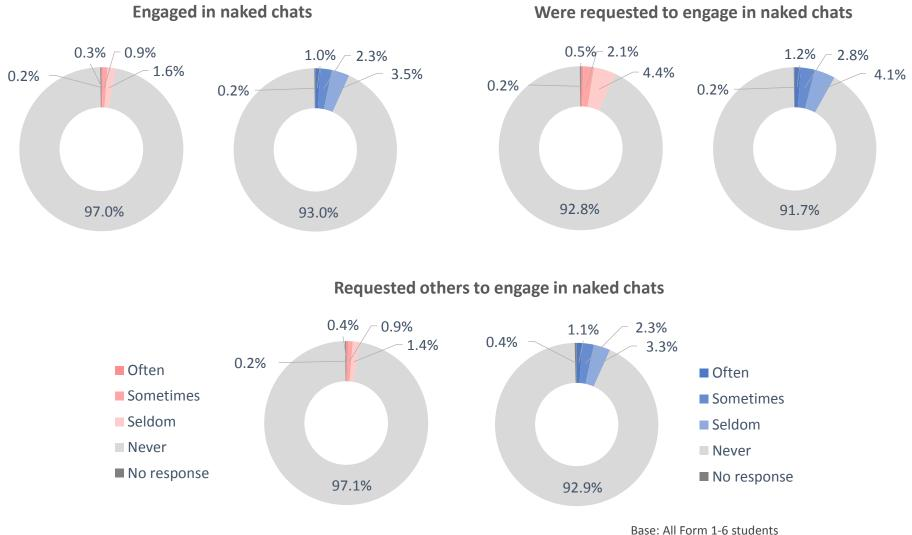
 Form 3-6: Girls (2166)
 , Boys (2749)

32

Mean Age of First Sexual Intercourse (Among Respondents with Sexual Intercourse Experience)



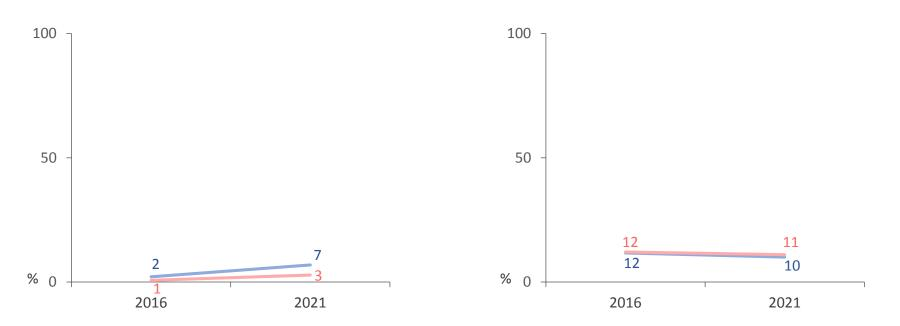




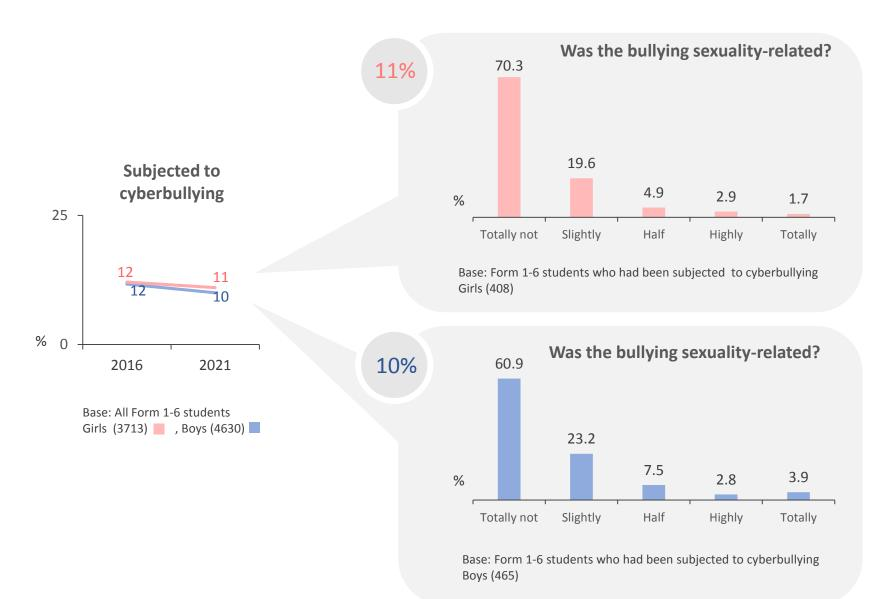


Engaged in naked chats

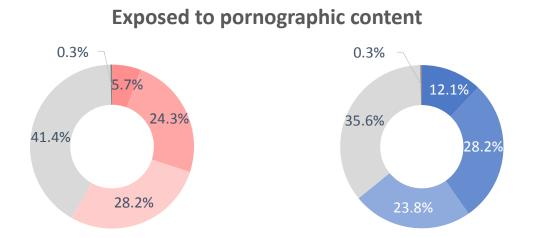
Subjected to cyberbullying



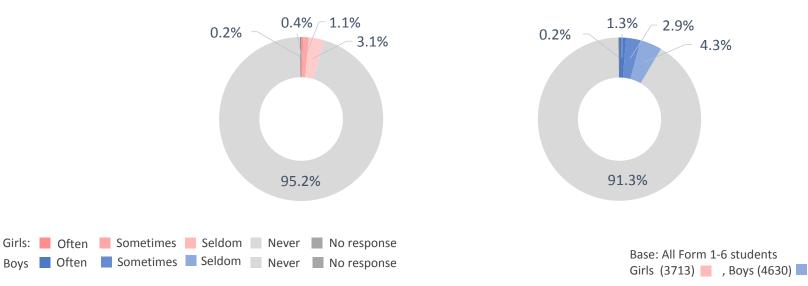








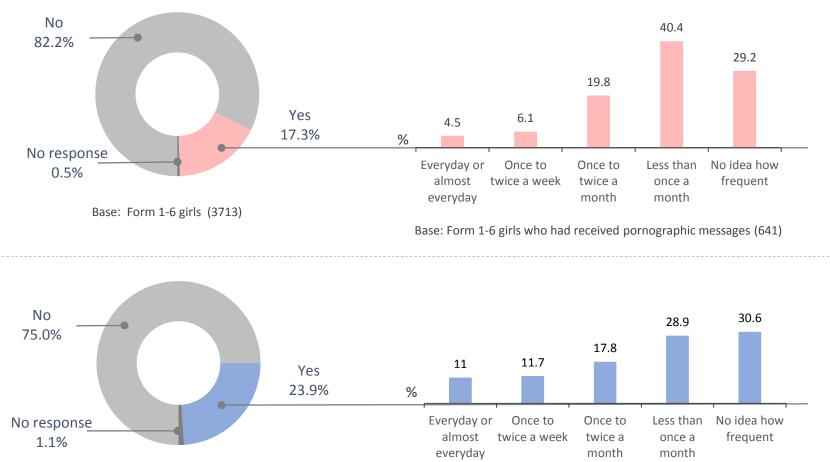
Subjected to image-based sexual violence





Exposure to Pornography

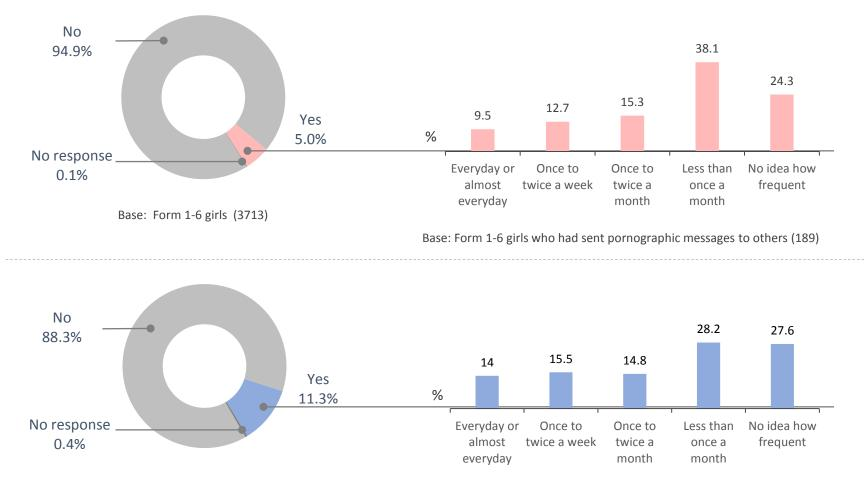
Received pornographic messages in the form of texts (e.g. short messages descriptive of sexual intercourse), pictures (nude or half-nude photos) or videos?



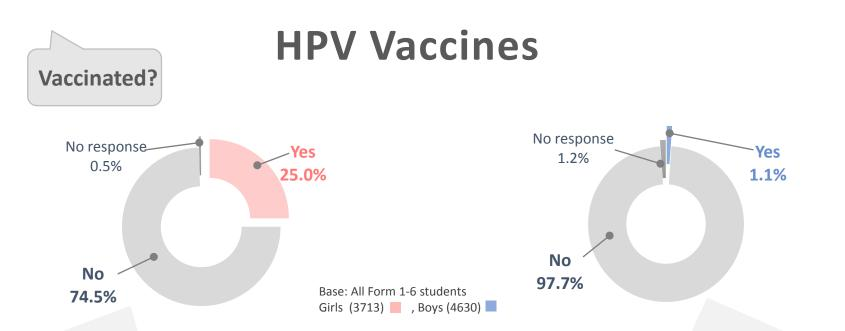


Exposure to Pornography

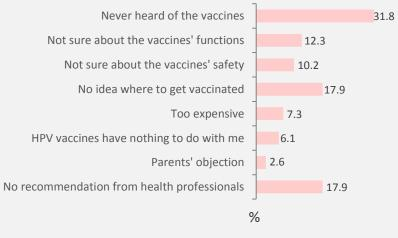
Sent pornographic messages in the form of texts (e.g. short messages descriptive of sexual intercourse), pictures (nude or half-nude photos) or videos?





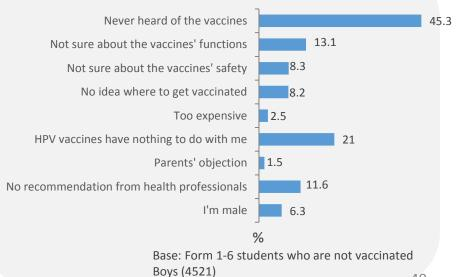


Reasons for not being vaccinated



Base: Form 1-6 students who are not vaccinated Girls (2767)

Reasons for not being vaccinated



40



Knowledge on HPV vaccines – percentages of correct answers

